

TSQA-80PMF

80 Channel 5 W Precise High Power Automatic HTOL RF System, 1700 MHz ... 9800 MHz

Features

- compact 19", 42 U design
- LAN remote interface
- Graphic User Interface (GUI)
- high level accuracy and stability
- high dynamic level measurement
- integrated CW signal source
- AC power consumption adapted to output power

Options:

- pulse modulator
- automatic test sequencing
- integrated PC control console

Applications

- qualification of e.g. active and passive cellular and wireless front-end components
- quality assurance (new designs, batch verification)
- research and development (R&D)



At a Glance

High-temperature Operating Life Time (HTOL) testing is an intense stress test performed to simulate aging and accelerate thermally activated failure mechanisms. During HTOL testing a large set of devices under test (DUT) is put under extreme temperature and absolute maximum rating conditions. Typically, it is performed at 125°C. Details are described in JEDEC standard JESD22-A108.

Power stress tests and HTOL tests require RF systems with many output channels each delivering output power with high level precision and stability over time. TSQA-80PMF is a compact, automatic HTOL RF testing system, suitable for the frequency range 1700 MHz ... 9800 MHz in 50 ohms technology. It is built up with 10 identical sub devices, each offers 8 RF channels. Each RF output has an output power capability of up to 8 W per channel.

The system offers 10 x 8 input channels in order to monitor the DUT RF output power levels. The control occurs via web interface e.g. on the built-in control console.

TSQA-1X8PMF implements software to automate the complete testing process of e.g. electronic components like semiconductors, SAW/BAW filters and LTCC (Low Temperature Cofired Ceramics) components. Due to its large frequency range the device is suitable for tests of components for the 5G (FR1) and Wi-Fi 6E standard.

Minimizing RF Cable Losses to DUT

Losses of RF cables to and from the DUTs have important consequences with respect to performance. High cable losses must be compensated by the power stages to avoid reduction of power level at the DUT input. This causes high impact on the power consumption and heat generation of HTOL systems. Additionally, RF cables have temperature and frequency dependent effects which reduce the precision of the power level at the DUTs.

Becker Nachrichtentechnik GmbH ■ Kapellenweg 3 ■ 53567 Asbach - Germany ■ www.becker-rf.com







The TSQA-80PMF features RF output- and input ports on the right or left side of the system cabinet, to minimize cable length to the climate chamber.

High TX to TX Port Isolation

HTOL systems must offer a high isolation between the RF output ports. A failing DUT should not have any influence to the other DUTs during the tests. The TSQA-80PMF offers very high isolation of 80 dB type between ports to avoid this effect.

Optimized Power Consumption

The power consumption and efficiency are adapted to the required RF output power level in 2 power classes. Dependant on the desired RF output power the supply voltage of the power amplifier stages is varied. This optimizes cost for electrical power and heat generation.

High Level Precision

TSQA-80PMF has 80 RF power outputs. Each output channel provides a very precise RF output level with closed-loop level control (ALC), and virtually no visible steps. Therefore, the symmetry between the 80 outputs as well as the long-term stability is guaranteed. Also, the control loop's smooth characteristic guarantees avoid any overshoot.

The output level range is large to cover a big variety of DUT categories. HTOL tests can be run both with active components and gain (e.g. amplifiers) as well as passive components with low insertion loss (e.g. filters).

Harmonic Suppression

The RF energy in HTOL tests should be concentrated on the fundamental of the signal to avoid additional stress to the DUTs coming from harmonics. The TSQA-80PMF has an adaptive harmonic filter for effective suppression of harmonics.

High Precision RF Level Detection

Corresponding to each output channels the TSQA-80PMF HTOL system provides an input channel to precisely measure the power at the DUT output matched to the specific range.

Versatile RF Test Signal Types

The TSQA-80PMF features an internal CW source and an optional pulse modulator. The signal source and the pulse parameters can be also controlled via LAN remote interface.

Compact and Versatile

The entire TSQA-80PMF with 80 output RF power and 80 measurement channels is realized in a 19" rack with a total height of 42 U.

Software Functionalities

Physical remote interfaces: LAN or USB. Control protocol: ASCII strings or browser-based using the integrated web server. It allows configuration of parameters and operating the system. Using the web-interface (GUI) allows the remote operation of the system without any additional effort of application software development and regardless of a remote location.



GUI appearance (example)

Impact of Cable Losses

The unavoidable loss of the RF cables to and from the DUTs is taken into account by the software. Therefore, cable type and length are configurable. The data of many customary cable types are already implemented in the software. The software calculates the input- and output power levels at the DUT.

System Self-Monitoring

The system can run without human intervention during entire test periods of multiple months. It contains automatic self-checking like current consumption, module temperature and logging of errors.

Option Automatic Test Sequencing

The Automatic Test Sequencing option reduces significantly the number of operator interventions. The operator defines all test parameters before starting the test: E.g. test duration, warm up time, insertion loss limits. After that the system runs autonomously over the entire test time, displaying test status and statistics and writing protocol data for later analysis.

In order to allow optimal failure analysis, the system offers the possibility to take off the RF stress from failed DUTs individually and immediately after the failure occurs.

After the predefined test time has elapsed, the test procedure stops automatically and the RF levels will be turned down to remove the RF stress from the DUTs.

Option Integrated PC Control Console

On customer request the TSQA-80PMF can be delivered with an integrated control PC. It is installed in a 1 U drawer.



Appearance: Option drawer with control PC mounted in 19" system rack.

RF Specification

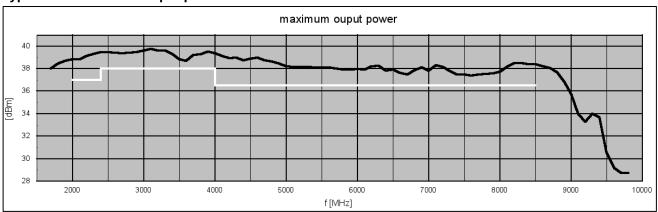
Parameter	Symbol	Min.	Тур.	Max.	Unit	Condition
impedance	ZIN/ZOUT		50		Ω	
number of outputs	n _{DUT}		80			
low frequency	f _{MIN}		1700	2000	MHz	
high frequency	f _{MAX}	8500	9800		MHz	
min. output power	P _{TX_MIN}			+20.0	dBm	
max. output power	P _{TX_MAX}		+37.0		dBm	f < 2 GHz
	P _{TX_MAX}	+37.0	+38.0		dBm	2 GHz ≤ f < 2.4GHz
	P _{TX_MAX}	+38.0	+39.0		dBm	2.4 GHz ≤ f ≤ 4 GHz
	P _{TX_MAX}	+36.5	+38.0		dBm	4 GHz < f ≤ 8.5 GHz
	P _{TX_MAX}		+36.0		dBm	f > 8.5 GHz
ALC resolution	ΔΡτχ			0.05	dB	
output power accuracy	dP _{TX}		±0.3		dB	CW, RMS detection
harmonics	HD		-25		dBc	$f = 2.7 \text{ GHz}, P_{TX} = +37 \text{ dBm}$
output isolation	S ₂₃		-80		dB	full gain
number of inputs	n _{RX}		80			power measurement
detection		RMS			CW (continuous wave)	
		Peak			envelope (option Pulse Mod.)	
measuring level range	P _{RX_MIN}		+10	+20	dBm	RF level measurement inputs
measuring level range	P _{RX_MAX}	+40			dBm	
abs. meas. accuracy	ΔP _{RX}		±0.5		dB	RMS detection
rel. meas. accuracy	dP _{RX}		±0.2		dB	DUT I.L. < 2 dB
RF connectors	X _{RF}	SMA female			RF outputs and inputs	
CW signal source						
low frequency	f _{MIN}			1700	MHz	
high frequency	f _{MAX}	9800			MHz	
frequency resolution	Δf_{GEN}		10		kHz	
frequency accuracy	df _{GEN}		±2.5		ppm	
Option: Pulse Modulato	r					
pulse length range	tw	577		2300	μs	
period range	t _P	4.6		1000	ms	
detection		RMS	and peak p	ower		

Common Specifications

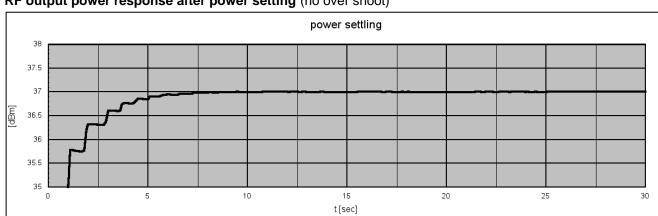
Parameter	Symbol	Min.	Тур.	Max.	Unit	Condition
power consumption	Р		5		kW	full output power
power supply*3	U AСЗР		400		V	TN-S 3 phase network, 50 / 60 Hz
power plug	Хасзр	CEE-plug 5-pole 6h 400V 14A IP44 red				other plug types on request
power cable length	L		5		m	system to power plug
dimensions	WxHxD	approx.	600 x 210	008 x 00	mm	19", 42 U
weight			240		kg	
remote interface		R	J45 10/	100BaseT		ASCII commands
operating temp. range	To	+20		+30	°C	within specification
storage temp. range	Ts	-40		+70	°C	
Product conformity						
Electromagnetic compatibility	EU: in line v	vith EMC di	irective (2	014/30/EC)		applied harmonized standards: EN 61326-1 (for use in industrial environment), EN 61326-2-1, EN 55011 (class B), EN 61000-3-2, EN 61000-3-3
Electrical safety	EU: in line with low voltage directive (2014/35/EC)				applied harmonized standard: EN 61010-1	

Ordering Information	Designation	P/N:	Remarks
	TSQA-80PMF	1804.6302.1	RF connectors on right side
	TSQA-80PMF	1804.6302.2	RF connectors on left side
Option Pulse modulator	TSQA-80PMF-P	1804.6302.O1	
Option Automatic Test Sequencing	TSQA-TS	2300.620SW.O1	
Option Integrated drawer with control		1804.6302.O3	
PC			

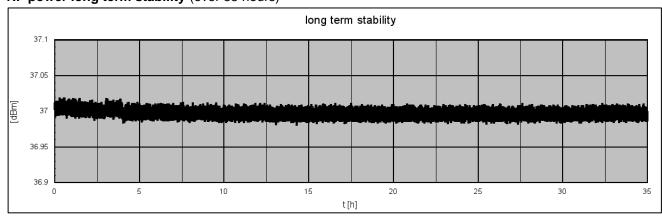
Typical maximum RF output power



RF output power response after power setting (no over shoot)



RF power long term stability (over 35 hours)



Appearance



Related Products

Product	Description	P/N
TSQA-80PMF	80 Channel, 5 W Precise Automatic HTOL RF Test System 300 MHz6000 MHz	2003.6302
TSQA-1X8PMF	8 Channel, 5 W Precise Automatic HTOL RF Sub System 300 MHz6000 MHz	2003.6202
TSQA-80PME	80 Channel 10 W Precise Automatic HTOL RF Test System 300 MHz6000 MHz	1804.6302
TSQA-1X8PME	8 Channel, 10 W Precise Automatic HTOL RF Sub System 300 MHz6000 MHz	1804.6202
TSQA-80XME	80 Channel, 500 mW Precise Automatic HTOL RF Test System 300 MHz6000 MHz	1804.6002
TSQA-1X8XME	8 Channel, 500 mW Precise Automatic HTOL RF Sub System 300 6000 MHz	1804.6002
TSQA-1X80PM	80 Channel 2.5 W Precise Automatic HTOL RF Test System 20 MHz3000 MHz	1606.1012
TSQA-1X16PM	16 Channel 2.5 W Precise Automatic HTOL RF Test System 20 MHz3000 MHz	1606.1027





